







#### **ABOUT US**

Agrasen Iron and steels Pvt. Ltd. was founded in year 2010. Our purpose is to Provide timely delivery of structural steel to assist our clients in completing engineering projects throughout India.


We are MOU customer of SAIL (Steel Authority of India Limited ) and stockiest of Jindal Steel and Power Limited (JSPL) and Rashtriya Ispat Nigam Limited (RINL) for Plates, sheets, structural steel etc. According to the audited figures our annual turnover is 230 crores annually and growing.

We maintain a wide variety of range in primary steel products such as Angle, Channel, Joist, Universal Beam, Universal column, NPB (Narrow Parallel flange Beam) WPB (wide parallel flange Beam) Plates including 350BR, Boiler Quality, SAIL/JSPL HARD etc., We also deal in secondary steels products manufactured under the brand MAHAMAYA, SKS, VANDANA, KAMDHENU etc.









### VISION


To provide easy and timely availability of all steel products for the robust infrastructure development of India.

### MISSION

To maintain integrity and establishing trust while dealing with our clients, employee & supplier.

### **BOARD OF DIRECTOR**

Nilesh Agrawal Ritesh Agrawal







SECTION	DIMENSIONS MM	SECTIONAL WEIGHT KG/M	LENGTH
BEAMS/ JOISTS	ISMB 100	11.5	11-12MTR
	ISMB 150	15.0	12MTR
	ISMB 200	25.9	11-12MTR
	ISMB 250	37.3	12MTR
	ISMB 300	46.0	12MTR
	ISMB 350	52.9	11-12MTR
	ISMB 400	61.5	11-12MTR
	ISMB 450	72.4	11-12MTR
	ISMB 500	86.9	11-12MTR
	ISMB 600	123	11-12MTR
ISMC	ISMC 75	7.1	12MTR
	ISMC 100	9.6	12MTR
	ISMC 125	13.1	12MTR
	ISMC 150	16.8	12MTR
	ISMC 175	19.6	12MTR
	ISMC 200	22.3	11-12MTR
	ISMC 250	34.6	12MTR
	ISMC 300	36.3	12MTR
	ISMC 400	50.1	11-12MTR
ISA	ISA 50X6	4.5	12MTR
	ISA 65X6/8/10	5.8/7.7/9.750	12MTR
	ISA 75X6/8/10	6.8/8.9/11	12MTR
	ISA 90X6/8/10	8.2/10.8/13.40	12MTR
	ISA 100/8/10/12	12.1/14.9/17.7	12MTR
	ISA 110X8/10/12	13.4/16.5/19.6	12MTR
	ISA 130X8/10/12/16	15.9/19.7/23.4/28.9	12MTR
	ISA 150X10/12/16/20	22.8/27.2/35.8/39.90	12MTR
	ISA 200X12/16/20/25	36.6/48.5/60/75	12MTR







# **SECTION DETAILS**

SECTION	DIMENSIONS MM	SECTIONAL WEIGHT KG/M	LENGTH
PARALLEL FLANGE BEAM			
UNIVERSAL BEAM SERIES	203X133X25	25.1	12MTR
	203X133X30	30.0	12MTR
	254X146X31	31.1	12MTR
	254X146X37	37.0	12MTR
	254X146X43	43.0	12MTR
	305X165X40	40.3	12MTR
	305X146X46	46.1	12MTR
	305X165X54	54.0	12MTR
	365X171X45	45.0	12MTR
	356X171X51	51.0	12MTR
	356X171X57	57.0	12MTR
	356X171X67	67.1	12MTR
	406X178X54	54.1	12MTR
	406X178X60	60.1	12MTR
	406X178X67	67.1	12MTR
	406X178X74	74.2	12MTR
	457X152X52	52.3	12MTR
	457X152X60	59.8	12MTR
	457X152X67	67.2	12MTR
	457X152X74	74.2	12MTR
	457X152X82	82.1	12MTR
	457X191X67	67.1	12MTR
	457X191X74	74.3	12MTR
	457X191X82	82.0	12MTR
	457X191X89	89.3	12MTR
	457X191X98	98.3	12MTR
	533X210X82	82.2	12MTR
	533X210X92	92.1	12MTR
	533X210X101	101.0	12MTR
	533X210X109	109.0	12MTR
	533X210X122	122.0	12MTR
	610X229X101	101.1	12MTR
	610X229X113	113.0	12MTR
	610X229X125.1	125.1	12MTR
	610X229X139.9	139.9	12MTR







### **SECTION DETAILS**

SECTION	DIMENSIONS MM	SECTIONAL WEIGHT KG/M	LENGTH
PARALLEL FLANGE BEAM –NPB/IPE SERIES	200X100	18.42	12MTR
	200X100	22.36	12MTR
	200X100	25.09	12MTR
	300X1 <i>5</i> 0	36.5	12MTR
	300X1 <i>5</i> 0	42.2	12MTR
	300X150	49.3	12MTR
	400X180	57.4	12MTR
	400X180	66.3	12MTR
	400X180	75.7	12MTR
	450X190	67.2	12MTR
	450X190	77.6	12MTR
1/	450X190	92.4	12MTR
	500X200	79.4	12MTR
	500X200	90.7	12MTR
$  \setminus \setminus                                  $	500X200	107	12MTR
	600X220	108	12MTR
7/\\\\/\/	600X220	122	12MTR
/ / /	600X220	154	12MTR







# **SECTION DETAILS**

SECTION	DIMENSIONS MM	SECTIONAL WEIGHT KG/M	LENGTH
UC SERIES			
UNIVERSAL COLUMNS SERIES	152X152	23	12MTR
	152X152	30	12MTR
	152X152	37	12MTR
	203X203	46.1	12MTR
	203X203	52.0	12MTR
	203X203	60	12MTR
	203X203	71	12MTR
	203X203	86	12MTR
	254X254	73.1	12MTR
	254X254	88.9	12MTR
	254X254	107.1	12MTR
	254X254	132.0	12MTR
	254X254	167.1	12MTR
	305X305	96.9	12MTR
	305X305	117.9	12MTR
	305X305	136.9	12MTR
	305X305	158.1	12MTR
	305X305	198.1	12MTR
	305X305	240.0	12MTR
	305X305	282.9	12MTR
	356X368	129.0	12MTR
	356X368	152.9	12MTR
	356X368	177.0	12MTR
	356X368	201.9	12MTR







### **SHEETS & PLATES**

**PLATES :- IS 2062** 

Gr :- E250 Br/B0 & E350 Br/B0 , BQ, SAIL Hard

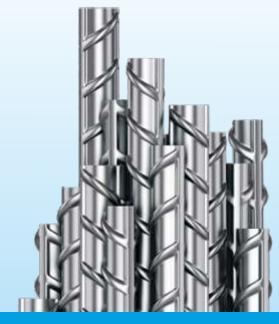
Sizes Available:- 1250x6300, 1250x2500, 1500x6300, 2000x6300, 2500X12000, 1500X12000, 2000X12000, 1800x6300 &1800x3000

S No	Thickness	Weigh kg/sqmtr
1	2mm	15.7
2	2.5mm	19
3	3.15	24.75
4	4mm	31.4
5	5mm	39.25
6	6mm	47.1
7	8mm	62.8
9	10mm	78.5
10	12mm	94.200
11	16mm	125.6
12	20mm	1 <i>57</i>
13	25mm	172.7
14	30mm	235.5
15	32mm	251.2
16	36mm	282.6
17	40mm	314
18	45mm	353.2
19	50mm	392.5

Rail /Crane Rail Section :-

S. No	Rail	Section Wt
1	105LBS	52KG/MTR
2	120LBS	60KG/MTR
3	CR 80	64.2KG/MTR
4	CR 100	89KG/MTR
5	30 LBS	15KG/MTR
6	60 LBS	30KG/MTR
7	90 LBS	45KG/MTR

Sail Hard
DSQ (Dead Soft Quality) Plate
SAIL MA Grade Plate (350/410/450 BR/BO Grade)
BQ Plates (Boiler Quality)





















Date: 06.07.2019

To M/s Agrasen Iron & Steels Pvt Ltd

We at Steel Authority of India Limited wish to convey our sincere thanks and gratitude for your valuable support and continuous patronage through thick and thin that has helped us to grow 60 years young. While your unflinching belief in our products and services has been our greatest strength and perpetual source of motivation, your honest feedback and expectations has made our journey enriching and helped us to further innovate with the changing times and retain our position as a preferred supplier of quality steel to your esteemed organisation during 2018-19.

This is just to reaffirm that we value your relationship with SAIL built over mutual trust, transparency and prosperity for both the organisations. It shall always remain our endeavour and focus area to excel in all areas of customer expectations, be it products, services or organisation culture.

SAIL is proud of its association with your esteemed organisation . As we move forward in this journey of excellence, I on behalf of my Company assure you of taking the relationship to greater heights built on quality, trust and satisfaction .

Thanking you A with warm Regards

(R. K, Shrivastava) GM (Marketing) I. RM,

Western Region, SAIL

#### STEEL AUTHORITY OF INDIA LIMITED

There's a little bit of SAIL in everybody's life





Godown: Next to Loha Bazar, Ring Road No.2, Hirapur, Raipur 492 099 (CG)

Office : HDD-60, Main Road, Kabir Nagar, Raipur 492 099 (CG)

**Tel.** : +91 92000 56662, 92000 56671

E : sales@aispl.org
W : www.aispl.org

MOU HOLDER





STOCKIST

RINL STOCKIST

